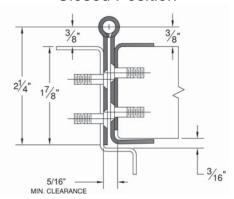
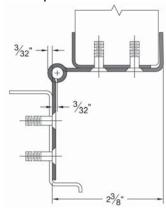


## CH51G SS PIN & BARREL SERIES

## **Closed Position**



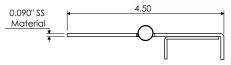
**Open Position** 

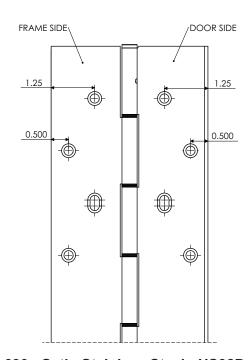


- For square edged doors
- ♦ For 1 ¾" doors
- ◆ Supports door weights up to 600 lbs.
- ◆ 4'0" Maximum door width
- ◆ For high traffic, high abuse doors
- No exposed fasteners when door is closed
- ◆ Fully reversible No handing required.
- Material –Heavy-duty 13 gauge 304 Stainless Steel
- Self drilling screws
- ◆ 1/4" diameter stainless steel pin
- Adjustable to accommodate slight variances in door thickness
- Electrical modifications available
- ◆ Conforms to ANSI/BHMA 156.26, Grade 1
- UL/ULC fire listed on wood doors for up to 20 minutes
- UL/ULC fire listed on hollow metal & composite wood fire doors for 90 minutes
- UL/ULC fire listed on hollow metal doors for up to 3 hours
- Meets UL10B, UL10C, UBC 7-2.

## **FULL MORTISE WITH FULL GUARD**







630 - Satin Stainless Steel - US32D

PBB Model	Length		Screw Count	
Number	Inches	Centimeters	Door	Jamb
CH51G79	79-1/8"	201.0	20	20
CH51G83	83-1/8"	211.1	21	21
CH51G85	85"	215.9	21	21
CH51G95	95"	241.3	23	23
CH51G119	119"	302.26	27	27

Screw Pack #	Standard Full Mortise Fasteners
1	10 x 3/4" P.F.H. undercut self drilling tek screws
2	10 x 1/4" P.F.H. undercut sheet metal screws

PLEASE SPECIFY SCREW REQUIREMENTS IF DIFFERENT Refer to page 53 for screw information.